



**Sales Office** 1964 Idlewood Wy. Hanford, CA 93230 (559) 585-1591

Plan 1

1271 Sq. Ft. (Approx.) 3 Bedroom, 2 Bath





Plan 1A



Plan 1B



#### Plan 1C

#### **Preliminary** Subject to Change





Plan 1 1271 Sq. Ft. (Approx.) 3 Bedroom, 2 Bath



#### **First Floor**

## **Preliminary** Subject to Change



Plan 2

1541 Sq. Ft. (Approx.) 3 Bedroom, 2 Bath





Plan 2A



Plan 2B



#### Plan 2C

#### **Preliminary** Subject to Change









**First Floor** 

## **Preliminary** Subject to Change



## GREENBRIER TERRACE

#### www.greenbrierterracehomes.com





Plan 2XA



Plan 2XB



#### Plan 2XC

## **Preliminary** Subject to Change





# Plan 2X

1800 Sq. Ft. (Approx.) 4 Bedroom, 2 Bath





Bedroom 4 Suite (in lieu of Bedroom 4)



Den (in lieu of Bedroom 4)

#### **Preliminary** Subject to Change



Plan 3

1671 Sq. Ft. (Approx.) 4 Bedroom, 2 Bath





Plan 3A



Plan 3B



#### Plan 3C

### **Preliminary** Subject to Change









#### **First Floor**

#### **Preliminary** Subject to Change









Plan 3XA



Plan 3XB



#### Plan 3XC

## **Preliminary** Subject to Change





Plan 3X 1801 Sq. Ft. (Approx.) 4 Bedroom, 2 Bath



#### **Preliminary** Subject to Change









Plan 4A



Plan 4B

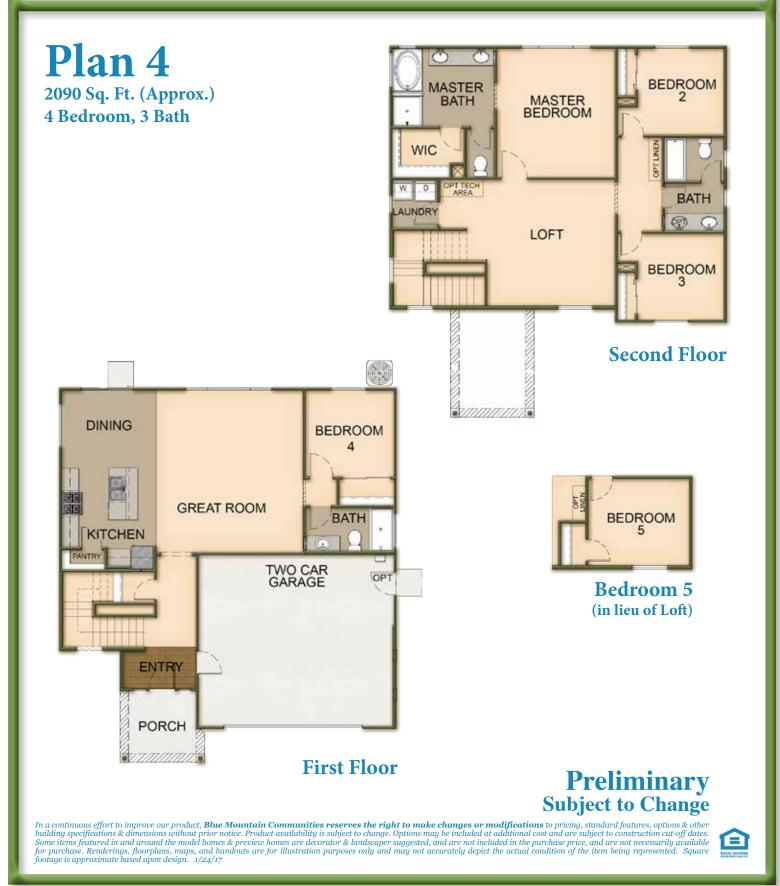


#### Plan 4C

### **Preliminary** Subject to Change







## GREENBRIER TERRACE

### www.greenbrierterracehomes.com





Plan 5A



Plan 5B



#### Plan 5C

#### **Preliminary** Subject to Change









## **INCLUDED FEATURES**

#### **DISTINCTIVE EXTERIORS**

- Beautiful durable architectural detailed composition shingles
- Drought-tolerant front yard landscaping maintained with automatic sprinklers with rain-sensitive smart irrigation clock and lowvolume water efficient nozzles
- Sectional roll-up garage door with transmitter
- Captivating architecturally selected color schemes
- Covered front porch (area varies per plan)
- Quality, all-wood rear and side yard fencing
- Convenient gas barbeque stub in the backyard

#### **THOUGHTFUL INTERIORS**

- Two-tone interior paint
- Timeless raised-panel interior doors
- Stunning hand-set tile entry
- Plush carpeting in designer colors
- Convenient interior laundry rooms with gas stubs & electric hook-ups
- Cable television and telephone outlets in family room, master bedroom
- 3¼ inch colonial door trim
- 9 foot Ceilings
- 3¼ inch colonial baseboard
- Bull-nose sheetrock wall corners for a warmer softer feel
- Sheet rocked and taped garage interiors

#### **PRIVATE MASTER SUITES**

- Cable television & telephone outlets
- Separate oval soaking tub with fiberglass surround shower (plan 4 and 5)
- Clear shower enclosures
- Polished chrome faucets and plumbing fixtures
- Full width vanity mirror
- Resilient vinyl floor covering
- Ceiling fan with light kit

**Preliminary** Subject to Change

• Designer selected Vanities

Ask Your Sales Representative for Other Customizing Opportunities 559-585-1590

#### **GOURMET KITCHENS**

- Luxury granite counter tops
- Custom crafted beech wood cabinetry
- Polished chrome faucet with sprayer
- Extended pantry (per plan)
- Stainless steel sink with waste disposal system
- Refrigerator area plumbed for ice maker
- Designer selected vinyl floor covering
- Stainless steel Whirlpool<sup>™</sup> appliance package including self-cleaning gas range, microwave range hood & multi-cycle dishwasher

#### **ENERGY CONSERVATION**

- Solar ready homes
- Energy efficient tankless water heater
- Vinyl dual pane windows with low-e glass
- All homes meet or exceed Title 24 energy requirements
- Forced air heating with programmable thermostat
- High efficiency central air conditioning
- Insulated exterior walls and ceilings
- Water conserving shower heads, faucets and toilets

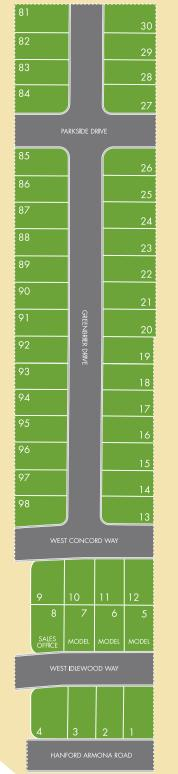
#### **Secondary Bathrooms**

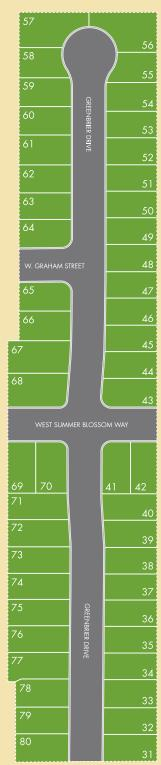
- Easy maintenance shower/tub surrounds
- Solid surface counter tops
- Polished chrome faucets and plumbing fixtures
- Designer selected vinyl floor covering
- Full width vanity mirror
- Medicine cabinet

#### **Personalizing Opportunities** (Subject to Construction Status)

- Upgraded floor & counter top coverings
- Custom cabinetry options
- Upgraded appliance packages
- Numerous electrical & plumbing fixture upgrades
- Security systems
- Glass tub/shower enclosures
- Pre-plumbed for water softener system
- Garage door window section at Top Panel (style varies per plan)







Plan 1 1,271 approx. sq. ft.

Plan 2 1,541 approx. sq. ft.

Plan 2x 1,800 approx. sq. ft.

Plan 3 1,671 approx. sq. ft.

Plan 3x 1,801 approx. sq. ft.

Plan 4 2,090 approx. sq. ft.

Plan 5 2,443 approx. sq. ft.

